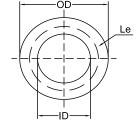
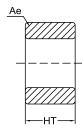


SPECIFICATION FOR APPROVAL

Material

Production:	Si-Fe Cores
FUAN.P/N:	KSF130-060A-E14
AL:	80(nH/N²)±8%
Material:	60 μ
Coating Color:	Blue
Coating material:	ероху
Coating Breakdown	Voltage: 1000V, 0.5mA, 2Sec



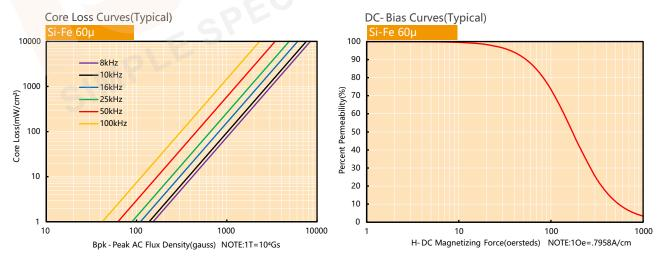


Physical Characteristics

Before Coating			After Coating						Weight		
)(Max.) n/mm	ID(Min.) in/mm	Ht(Max.) in/mm	OD(Max.) mm	ID(Min.) mm	Ht(Max.) mm	Le(cm)	Ae(cm²)	V(cm³)	W(cm²)	(g) (ref.)	Quantity (Pieces)
299 33.00	0.783 19.90	0.551	33.83	19.30	15.00	8.150	0.879	7.170	2.924	50.8	294

Electrical Parameters(Typical) Temperature(25°C±2°C)

Test Item	Test Condition	Value(Typical)	Test Instrument	
Inductance	φ0.80mm/43Ts, 20kHz/1V, I=0A (Evenly full windings)	147.9µH±8%	CH3302	
DC-Bias	φ0.80mm/43Ts, 20kHz/1V, I=15A(H=100Oe) (Evenly full windings)	99.3µH(Min.)	WK3255B+WK3265B	
Core Loss	50kHz/1000Gs	750mW/cm³(Max.)	SY-8219	
Remarks	Set the internal resistance of LCR meter to 100Ω .			



Si-Fe® Cores (KSF Series) is made from 94% Fe and 6% Si. It is named XFlux by Magnetics and MegaFlux by CSC. It has a saturation flux density of 16000Gs and excellent DC-Bias characteristics. Its core loss is lower than Iron Powder Cores and have no problem of Thermal Aging. It is specially suitable for applying in, High Current Power Choke, Power inductor for energy storage, PFC Chockes and so on. It is also widely applied in solar, wind energy, hybrid powered vehicles. Permeability that we can produce now is 26ui-90ui, toroid and block shape.